

## Publishing statistics of Latvia 2022

A collection of statistics

Riga 2023

### Contents

UDC 655(474.3)(083.41) Pu 805 ISSN 2255-9949 ISBN 978-9934-610-38-7 © National Library of Latvia Institute of Bibliography

Riga, 2023

Inb.lv **#Inblv** 



| 3  | Foreword  |
|----|---|
| 4  | Summary   |
| 5  | Books   |
| 5  | Books by year of publishing   |
| 6  | Book publishers   |
| 7  | Books by general category   |
| 8  | Original publications, translations, first and revised editions of books        |
| 9  | Books by language   |
| 10 | Fiction   |
| 10 | Fiction titles and print runs by literary genre                                 |
| 11 | First editions of fiction. Latvian fiction. Children's fiction                  |
| 12 | Fiction titles by authors' origin   |
| 13 | Newspapers  |
| 13 | Newspapers by language  |
| 13 | Types of newspapers   |
| 14 | Publication frequency of newspapers   |
| 14 | Major newspaper publishers by number of issues                                  |
| 15 | Journals and magazine   |
| 16 | Journals and magazines by language  |
| 16 | Publication frequency of journals and magazines                                 |
| 17 | Major journal and magazine publishers by the annual number of titles and issues |
| 17 | Other types of publications   |
| 17 | Image-based books   |
| 18 | Thesis summaries  |
| 18 | Titles of thesis summaries by area of studies                                   |
| 18 | Titles of thesis summaries by institutional affiliation                         |

### Foreword

Collection 'Publishing statistics of Latvia 2022' includes data on publishing output in Latvia (the number of publications, print runs etc.) in aggregate form.

The data on publishing are collected based on <u>reports on</u> <u>publishing</u> sent in by publishers and on <u>legal deposit copies</u> received by the National Library of Latvia.

The collection also includes the data on books published in 2021 if the legal deposit copies were received in 2022.

The National Library of Latvia follows general quality guidelines of the Official statistics programme and the European Statistics Code of Practice guaranteeing the privacy of informants (publishers in Latvia) and the confidentiality of information given by them.

#### **REMEMBER!**

In the case of reproduction and quoting, the source must be stated.

#### **SEE ALSO!**

Dataset on publishing in Latvia New Books from Latvia The Index of Periodicals

### Summary

| Type of publication  | Titles | Print run  |
|--|--------|------------|
| Books*   | 2 022  | 2 361 665  |
| Newspapers   | 154    | 40 450 311 |
| incl. registered in the MMR**  | 82     | 34 882 018 |
| incl. not registered in the MMR  | 72     | 5 568 293  |
| Journals and magazines   | 272    | 15 918 917 |
| incl. registered in the MMR  | 216    | 15 110 255 |
| incl. not registered in the MMR  | 56     | 808 662    |
| Image-based books (exhibition catalogues,<br>art books, colouring books)             | 263    | 582 753    |
| Cartographic materials   | 47     | 73 177     |
| Sheet music  | 41     | 50 715     |
| Thesis summaries   | 109    | -          |
| E-books  | 347    | -          |
| The number of publications for which the print run/circulation data are not provided | Titles | %          |
| Books  | 57     | 2,8        |
| Newspapers   | 5      | 3,2        |
| Journals and magazines   | 15     | 5,5        |
|  |        |            |

### For more information see the National Library of Latvia website

#### Recorded in 2022:

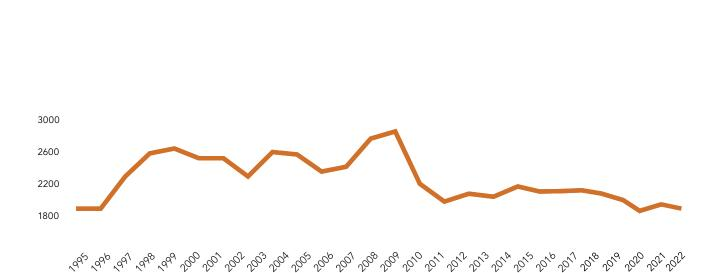
447 book publishers
(8,7 per cent of them have not provided the data on print runs);
124 newspaper publishers\*\*\*
(4,9 per cent of them have not provided the data on print runs);

109 journal and magazine publishers\*\*\*\* (4,6 per cent of them have not provided the data on print runs).

- \* Excluding the data on image-based books (exhibition catalogues, art books, colouring books)
- \*\* MMR the Mass Media Register
- \*\*\* Data about all newspaper publishers are included regardless of whether they publish newspapers registerd in the MMR or not. In the collections of statistics 'Publishing statistics of Latvia 2017", 'Publishing statistics of Latvia 2018', and 'Publishing statistics of Latvia 2019' data were presented only about publishers whose publications were registered in the MMR.

## Books by year of publishing

Excluding the data on image-based books (exhibition catalogues, art books, colouring books)



For more information see the National Library of Latvia website

| Year | Titles | Print run<br>(thousands) | Printed sheets of paper (thousands) |
|------|--------|--------------------------|-------------------------------------|
| 1995 | 1 968  | 9 549                    | 112 299                             |
| 1996 | 1 964  | 7 733                    | 77 861                              |
| 1997 | 2 320  | 7 469                    | 83 830                              |
| 1998 | 2 596  | 8 203                    | 86 883                              |
| 1999 | 2 652  | 7 161                    | 76 880                              |
| 2000 | 2 546  | 7 033                    | 73 720                              |
| 2001 | 2 530  | 6 185                    | 70 920                              |
| 2002 | 2 327  | 4 597                    | 61 502                              |
| 2003 | 2 606  | 5 132                    | 59 844                              |
| 2004 | 2 591  | 4 879                    | 59 444                              |
| 2005 | 2 371  | 4 821                    | 61 770                              |
| 2006 | 2 428  | 4 696                    | 58 418                              |
| 2007 | 2 765  | 5 261                    | 67 976                              |
| 2008 | 2 855  | 5 236                    | 70 794                              |
| 2009 | 2 244  | 3 515                    | 42 676                              |
| 2010 | 2 035  | 3 331                    | 40 763                              |
| 2011 | 2 128  | 3 453                    | 44 198                              |
| 2012 | 2 083  | 3 559                    | 43 928                              |
| 2013 | 2 223  | 3 253                    | 39 580                              |
| 2014 | 2 177  | 2 974                    | 38 852                              |
| 2015 | 2 187  | 3 120                    | 38 582                              |
| 2016 | 2 191  | 2 767                    | 37 512                              |
| 2017 | 2 185  | 2 466                    | 31 529                              |
| 2018 | 2 161  | 2 149                    | 32 202                              |
| 2019 | 2 100  | 2 647                    | 34 441                              |
| 2020 | 1 805  | 1 957                    | 29 208                              |
| 2021 | 2 108  | 2 414                    | 34 378                              |
| 2022 | 2 022  | 2 362                    | 31 423                              |

### **Book publishers**

Excluding the data on image-based books (exhibition catalogues, art books, colouring books)

Letter case in the names of publishers is used in accordance with the records of the Enterprise Register of the Republic of Latvia

### MAJOR BOOK PUBLISHERS BY NUMBER OF TITLES

| Publisher                                     | Titles | % * |          |
|---|--------|-----|----------|
| 1. Apgāds Zvaigzne ABC                        | 319    | 16% |          |
| 2. LATVIJAS MEDIJI                            | 95     | 5%  |          |
| 3. Ezerrozes grāmatas                         | 86     | 4%  |          |
| 4. JUMAVA                                     | 61     | 3%  |          |
| 5. IZDEVNIECĪBA "BALTIJA PUBLISHING"          | 53     | 3%  |          |
| 6. Dace Junemane (Domu pērles)                | 52     | 3%  |          |
| 7. Latvijas Neredzīgo bibliotēka              | 51     | 3%  |          |
| 8. Latvijas Universitātes Akadēmiskais apgāds | 43     | 2%  | <u> </u> |
| 9. Sava grāmata                               | 41     | 2%  |          |
| 10. JĀŅA ROZES apgāds                         | 36     | 2%  |          |
| Total   | 837    | 41% |          |
| Total number of book titles                   | 2022   |     |          |

### MAJOR BOOK PUBLISHERS BY PRINT RUN

| Publisher  | % ** |
|--|------|
| 1. Apgāds Zvaigzne ABC                           | 33%  |
| 2. LATVIJAS MEDIJI                               | 10%  |
| 3. Lielvārds                                     | 3%   |
| 4. EGMONT LATVIJA                                | 3%   |
| 5. JĀŅA ROZES apgāds                             | 3%   |
| 6. Izdevniecība RaKa                             | 2%   |
| 7. Valsts ugunsdzēsības un glābšanas<br>dienests | 2%   |
| 8. Dienas Grāmata                                | 2%   |
| 9. Apgāds "Kontinents"                           | 2%   |
| 10. JUMAVA                                       | 2%   |
| Total  | 62%  |

Total print run of books 2 361 665

- \* of the total annual number of titles
- \*\* of the total annual print run

### Books by general category

Excluding the data on image-based books (exhibition catalogues, art books, colouring books)

### NUMBER OF BOOK TITLES BY GENERAL CATEGORY, 2020-2022 (%)

| Category   | 2020  | 2021  | 2022 |
|--|-------|-------|------|
| Science literature                                     | 8%    | 10%   | 6%   |
| Popular science literature*                            | 9%    | 6%    | 4%   |
| Official literature                                    | 1%    | 1%    | 1%   |
| Professional / Trade literature                        | 5%    | 8%    | 7%   |
| Educational literature                                 | 2%    | 2%    | 2%   |
| Primary and secondary school<br>educational literature | 2,0%  | 2,2%  | 2%   |
| Teachers' guides and resources                         | 2%    | 1%    | 1%   |
| Reference literature                                   | 14%   | 15%   | 20%  |
| Religious literature                                   | 3%    | 6%    | 4%   |
| Memoirs / Documentary prose                            | 8%    | 8%    | 6%   |
| Fiction**  | 32%   | 29%   | 31%  |
| Children's fiction                                     | 12,0% | 10,3% | 11%  |
| Children's popular science                             | 2%    | 2%    | 4%   |

### NUMBER OF BOOK TITLES AND PRINT RUNS BY GENERAL CATEGORY, 2022

| Category   | Titles | Print run |
|--|--------|-----------|
| Science literature                                       | 129    | 54 948    |
| Popular science literature*                              | 90     | 94 694    |
| Official literature                                      | 16     | 10 030    |
| Professional / Trade literature                          | 141    | 64 299    |
| Educational literature                                   | 34     | 48 943    |
| Educational literature for primary and secondary schools | 41     | 248 848   |
| Teachers' guides and resources                           | 21     | 16 101    |
| Reference literature                                     | 412    | 574 442   |
| Religious literature                                     | 87     | 44 719    |
| Memoirs / Documentary prose                              | 124    | 100 853   |
| Fiction**  | 632    | 522 491   |
| Children's fiction                                       | 220    | 436 286   |
| Children's popular science                               | 75     | 145 011   |
| Total  | 2022   | 2 361 665 |

\* Excluding the data on children's popular science books

\*\* Excluding the data on children's fiction books

### Original publications, translations, first and revised editions of books

#### **ORIGINAL PUBLICATIONS AND TRANSLATIONS OF BOOKS**

|                       | Titles | %     | Print run | %     |
|-----------------------|--------|-------|-----------|-------|
| Original publications | 1 485  | 73,4% | 1 593 958 | 67,5% |
| Translations          | 537    | 26,6% | 767 707   | 32,5% |
| Total                 | 2 022  |       | 2 361 665 |       |

| FOR COMPARISON: ORIGINALLY<br>PUBLISHED AND TRANSLATED<br>BOOK TITLES, 2020-2022 (%) |      |      |       | FOR COMPARISON: PRINT RUNS<br>OF ORIGINALLY PUBLISHED AND<br>TRANSLATED BOOKS, 2020-2022 (%) |      |      |       |
|--|------|------|-------|--|------|------|-------|
|  | 2020 | 2021 | 2022  |  | 2020 | 2021 | 2022  |
| Original publications  | 74%  | 74%  | 73,4% | Original publications  | 64%  | 67%  | 67,5% |
| Translations   | 26%  | 26%  | 26,6% | Translations   | 36%  | 33%  | 32,5% |

Excluding the data on image-based books (exhibition catalogues, art books, colouring books)

### FIRST AND REVISED EDITIONS OF BOOKS

|                         | Titles | %     | Print run | %     |
|-------------------------|--------|-------|-----------|-------|
| First editions          | 1 948  | 96,3% | 2 220 377 | 94%   |
| Including:              |        |       |           |       |
| Original publications   | 1 435  | 73,7% | 1 509 965 | 68%   |
| Translations            | 513    | 26,3% | 710 412   | 32%   |
|                         |        |       |           |       |
| <b>Revised editions</b> | 74     | 3,7%  | 141 288   | 6%    |
| Including:              |        |       |           |       |
| Original publications   | 50     | 67,6% | 83 993    | 59,4% |
| Translations            | 24     | 32,4% | 57 295    | 40,6% |
| Total                   | 2 022  |       | 2 361 665 |       |

For more information see the National Library of Latvia website

### Books by language

Excluding the data on image-based books (exhibition catalogues, art books, colouring books)

### NUMBER OF BOOK TITLES AND PRINT RUNS BY LANGUAGE, 2022 (%)

| Language | Titles, %* | Print run, %** |  |
|----------|------------|----------------|--|
| Latvian  | 79,3%      | 91,9%          |  |
| English  | 5,1%       | 1,4%           |  |
| Russian  | 5,3%       | 1,8%           |  |
| Other    | 10,3%      | 4,9%           |  |
|          |            |                |  |
|          |            |                |  |

#### FOR COMPARISON: BOOK TITLES BY LANGUAGE, 2020–2022 (%)

| Language | 2020 | 2021  | 2022  | Language | 2020 | 2021 |
|----------|------|-------|-------|----------|------|------|
| Latvian  | 81%  | 77,0% | 79,3% | Latvian  | 92%  | 92%  |
| English  | 5%   | 5,5%  | 5,1%  | English  | 1%   | 2%   |
| Russian  | 6%   | 5,5%  | 5,3%  | Russian  | 3%   | 2%   |
| Other    | 9%   | 12,0% | 10,3% | Other    | 4%   | 4%   |

FOR COMPARISON:

PRINT RUNS OF BOOKS

BY LANGUAGE, 2020-2022 (%)

2022 91,9% 1,4% 1,8% 4,9%

### ORIGINAL PUBLICATIONS AND TRANSLATIONS OF BOOKS BY LANGUAGE

| Language                         | Titles | Print run | Printed sheets of paper |
|----------------------------------|--------|-----------|-------------------------|
| Latvian                          | 1 604  | 2 169 563 | 28 697 648              |
| Original publications            | 1 108  | 1 425 856 | 17 341 810              |
| incl. Latgalian written language | 7      | 2 850     | 37 706                  |
| incl. Livonian language          | 1      | 1 000     | 4 500                   |
| Translations                     | 496    | 743 707   | 11 355 838              |
| Other                            | 418    | 191 102   | 2 717 693               |
| Original publications            | 377    | 167 102   | 2 493 872               |
| Translations                     | 41     | 24 000    | 223 821                 |
| Dictionaries                     | 0***   | 1 000     | 8 000                   |
| Total                            | 2 022  | 2 361 665 | 31 423 340              |
| Original publications            | 1 485  | 1 593 958 | 19 843 682              |
| Translations                     | 537    | 767 707   | 11 579 658              |

For more information see the National Library of Latvia website

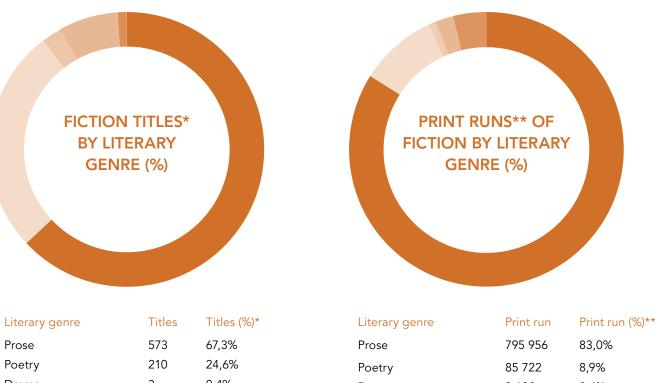
- \* % of the total annual number of titles
- \*\* % of the total annual print run

\*\*\* Subsequent printing

### **Fiction**

Excluding the data on image-based books (exhibition catalogues, art books, colouring books)

FICTION TITLES AND PRINT RUNS BY LITERARY GENRE



| Literary genne | Thes | Titles () |
|----------------|------|-----------|
| Prose          | 573  | 67,3%     |
| Poetry         | 210  | 24,6%     |
| Drama          | 3    | 0,4%      |
| Mixed forms    | 49   | 5,8%      |
| Folklore       | 17   | 2,0%      |
| Total          | 852  |           |
|                |      |           |

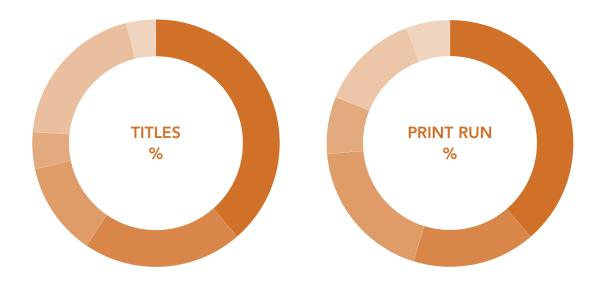
| Literary genre | rintrun | r i i i i i i i i i i i i i i i i i i i |
|----------------|---------|---|
| Prose          | 795 956 | 83,0%                                   |
| Poetry         | 85 722  | 8,9%                                    |
| Drama          | 3 600   | 0,4%                                    |
| Mixed forms    | 23 774  | 2,5%                                    |
| Folklore       | 49 725  | 5,2%                                    |
| Total          | 958 777 |   |
|                |         |   |

For more information see the National Library of Latvia website


\* % of the total annual number of fiction titles

\*\* % of the total annual print run of fiction

### FIRST EDITIONS OF FICTION. LATVIAN FICTION. CHILDREN'S FICTION



|  | Titles | Titles (% of total<br>annual number<br>of titles) | Print run | Print run (% of<br>total annual print<br>run) |
|--|--------|---|-----------|---|
| Fiction                                      | 852    | 42,1%   | 958 777   | 40,6%   |
| Latvian fiction                              | 500    | 24,7%   | 458 079   | 19,4%   |
| Children's fiction                           | 220    | 10,9%   | 436 286   | 18,5%   |
| Latvian children's fiction                   | 110    | 5%  | 191 845   | 8%  |
| First editions of Latvian fiction            | 462    | 23%   | 386 354   | 16%   |
| First editions of Latvian children's fiction | 93     | 5%  | 139 345   | 6%  |



|                    | Titles | Titles (%) |
|--------------------|--------|------------|
| Latvian fiction    | 500    | 58,7%      |
| English fiction    | 67     | 7,9%       |
| American fiction   | 54     | 6,3%       |
| Russian fiction    | 54     | 6,3%       |
| German fiction     | 25     | 2,9%       |
| French fiction     | 22     | 2,6%       |
| Swedish fiction    | 19     | 2,2%       |
| Lithuanian fiction | 14     | 1,6%       |
| Finnish fiction    | 12     | 1,4%       |
| Estonian fiction   | 9      | 1,1%       |
| Norwegian fiction  | 9      | 1,1%       |
| Ukrainian fiction  | 9      | 1,1%       |
| Other fiction      | 58     | 6,8%       |
| Total              | 852    |            |
|                    |        |            |

### Newspapers

Letter case in names of publishers is used in accordance with records of the Enterprise Register of the Republic of Latvia

#### NEWSPAPERS BY LANGUAGE

| Language                        | Titles | lssues | Annual print run |
|---------------------------------|--------|--------|------------------|
| Latvian                         | 118    | 4 884  | 29 810 729       |
| incl. registered in the MMR*    | 56     | 4 340  | 24 812 520       |
| incl. not registered in the MMR | 62     | 544    | 4 998 209        |
| English                         | 1      | 1      | n/a**            |
| incl. registered in the MMR     | 0      | 0      | 0                |
| incl. not registered in the MMR | 1      | 1      | n/a**            |
| Russian                         | 26     | 1 270  | 9 032 678        |
| incl. registered in the MMR     | 23     | 1 255  | 8 930 778        |
| incl. not registered in the MMR | 3      | 15     | 101 900          |
| Other                           | 9      | 120    | 1 606 904        |
| incl. registered in the MMR     | 3      | 58     | 1 138 720        |
| incl. not registered in the MMR | 6      | 62     | 468 184          |
| Total                           | 154    | 6 275  | 40 450 311       |
| incl. registered in the MMR     | 82     | 5 653  | 34 882 018       |
| incl. not registered in the MMR | 72     | 622    | 5 568 293        |

### TYPES OF NEWSPAPERS

| Language                        | Titles | lssues | Annual print run |
|---------------------------------|--------|--------|------------------|
| National daily newspapers       | 2      | 481    | 3 702 991        |
| incl. registered in the MMR     | 2      | 481    | 3702991          |
| incl. not registered in the MMR | 0      | 0      | 0                |
| Regional newspapers             | 35     | 3 651  | 9 476 991        |
| incl. registered in the MMR     | 34     | 3 640  | 9 472 036        |
| incl. not registered in the MMR | 1      | 11     | 4 955            |
| Municipal newspapers            | 52     | 521    | 5 406 788        |
| incl. registered in the MMR     | 0      | 0      | 0                |
| incl. not registered in the MMR | 52     | 521    | 5 406 788        |
| Other newspapers                | 65     | 1 622  | 21 863 541       |
| incl. registered in the MMR     | 46     | 1 532  | 21 706 991       |
| incl. not registered in the MMR | 19     | 90     | 156 550          |
| Total                           | 154    | 6 275  | 40 450 311       |

\* MMR - the Mass Media Register

\*\* n/a - the data on the circulation are unknown

#### PUBLICATION FREQUENCY OF NEWSPAPERS

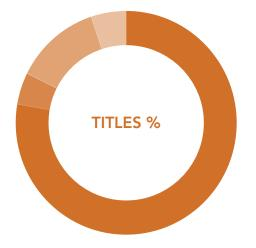
#### Publication frequency Annual print run Titles 4-5 times per week 7 221 102 6 2-3 times per week 5 663 847 24 Once per week 27 15 043 952 Once per month 10 229 358 60 Twice per month 5 1 308 784 4 200 1-2 times per year 4 34 800 3-4 times per year 5 5-9 times per year 17 568 734 Irregularly 111 404 4 Unknow 375 534 6 Total 154 40 450 311

### MAJOR NEWSPAPER PUBLISHERS BY ANNUAL NUMBER OF ISSUES

| Publisher                     | lssues | Titles |
|-------------------------------|--------|--------|
| 1. LATVIJAS MEDIJI            | 355    | 3      |
| 2. ADV Service                | 328    | 3      |
| 3. Ventas Balss               | 300    | 2      |
| 4. Izdevniecība Dienas Mediji | 279    | 2      |
| 5. ZĪME                       | 267    | 7      |
| 6. KURZEMES VĀRDS             | 253    | 1      |
| 7. Reģionu Mediji             | 251    | 3      |
| 8. LATGALES LAIKS             | 250    | 3      |
| 9. RĒZEKNES VĒSTIS            | 202    | 2      |
| 10. LUDZAS ZEME               | 200    | 2      |

# Journals and magazines

Letter case in the names of publishers is used in accordance with the records of the Enterprise Register of the Republic of Latvia



#### JOURNALS AND MAGAZINES BY LANGUAGE

| Language                        | Titles | lssues | Annual print run |
|---------------------------------|--------|--------|------------------|
| Latvian                         | 214    | 2 118  | 14 476 203       |
| incl. registered in the MMR*    | 175    | 1 972  | 13 886 865       |
| incl. not registered in the MMR | 39     | 146    | 589 338          |
| English                         | 19     | 56     | 198 010          |
| incl. registered in the MMR     | 10     | 38     | 172 360          |
| incl. not registered in the MMR | 9      | 18     | 25 650           |
| Russian                         | 27     | 234    | 956 460          |
| incl. registered in the MMR     | 24     | 213    | 872 900          |
| incl. not registered in the MMR | 3      | 21     | 83 560           |
| Other                           | 12     | 73     | 288 244          |
| incl. registered in the MMR     | 7      | 55     | 178 130          |
| incl. not registered in the MMR | 5      | 18     | 110 114          |
| Total                           | 272    | 2 481  | 15 918 917       |
| incl. registered in the MMR     | 216    | 2 278  | 15 110 255       |
| incl. not registered in the MMR | 56     | 203    | 808 662          |

### PUBLICATION FREQUENCY OF JOURNALS AND MAGAZINES

| Publication frequency | Titles | Annual print run |
|-----------------------|--------|------------------|
| Once per week         | 11     | 6 445 397        |
| Twice per month       | 8      | 2 056 947        |
| Once per month        | 95     | 5 252 856        |
| 6-9 times per year    | 64     | 1 403 976        |
| 4 times per year      | 42     | 360 607          |
| 3 times per year      | 4      | 27 975           |
| 1-2 times per year    | 33     | 115 580          |
| Irregularly           | 8      | 119 549          |
| Unknow                | 7      | 136 030          |
| Total                 | 272    | 15 918 917       |

### MAJOR JOURNAL AND MAGAZINE PUBLISHERS BY ANNUAL NUMBER OF TITLES

| Publisher  | Titles |
|--|--------|
| 1. IZDEVNIECĪBA RĪGAS VIĻŅI                      | 29     |
| 2. ŽURNĀLS SANTA                                 | 23     |
| 3. Izdevniecība "DIENAS<br>ŽURNĀLI"              | 13     |
| 4. Žurnālu izdevniecība LILITA                   | 13     |
| 5. EGMONT LATVIJA                                | 12     |
| 6. LATVIJAS MEDIJI                               | 11     |
| 7. PRINTSHOP                                     | 11     |
| 8. KUMA  | 9      |
| 9. Latvijas Universitātes<br>Akadēmiskais apgāds | 8      |
| 10.IZDEVNIECĪBA PUTŅIKS                          | 7      |

### MAJOR JOURNAL AND MAGAZINE PUBLISHERS BY ANNUAL NUMBER OF ISSUES

| Publisher                        | lssues |
|----------------------------------|--------|
| 1. IZDEVNIECĪBA RĪGAS VIĻŅI      | 362    |
| 2. ŽURNĀLS SANTA                 | 334    |
| 3. LATVIJAS MEDIJI               | 164    |
| 4. Izdevniecība "DIENAS ŽURNĀLI" | 140    |
| 5. PRINTSHOP                     | 109    |
| 6. IZDEVNIECĪBA PUTŅIKS          | 99     |
| 7. KUMA                          | 88     |
| 8. Žurnālu izdevniecība LILITA   | 81     |
| 9. EGMONT LATVIJA                | 74     |
| 10. Cits medijs                  | 64     |

# Other types of publications

### Image-based books



### IMAGE-BASED BOOK TITLES BY GENERAL CATEGORY

| Category  | Titles |
|---|--------|
| Practical, personal development books for children (incl. children's colouring books) | 228    |
| Colouring books for adults  | 17     |
| Comics. Graphic novels  | 14     |
| Exhibition catalogues, art albums   | 4      |
| Total   | 263    |

### Thesis summaries

Letter case in names of publishers is used in accordance with records of the Enterprise Register of the Republic of Latvia

### TITLES OF THESIS SUMMARIES BY AREA OF STUDIES

| Area of studies       | Titles |
|-----------------------|--------|
| Medicine              | 22     |
| Economics             | 21     |
| Pedagogy              | 11     |
| Biology               | 8      |
| Art science           | 8      |
| Legal science         | 7      |
| Physics               | 6      |
| Chemistry             | 3      |
| Agriculture           | 3      |
| Veterinary science    | 3      |
| Computer science / IT | 2      |
| Literary science      | 2      |
| Mathematics           | 2      |
| Politics              | 2      |
| Philology             | 2      |
| Environmental science | 2      |
| Architecture          | 1      |
| Civil engineering and | 1      |
| transport             |        |
| Energy science        | 1      |
| Forest science        | 1      |
| History               | 1      |
| Total                 | 109    |

### TITLES OF THESIS SUMMARIES BY INSTITUTIONAL AFFILIATION

| Academic institution                                | Titles |
|---|--------|
| University of Latvia                                | 39     |
| Riga Stradiņš University                            | 19     |
| Latvia University of Life Sciences and Technologies | 14     |
| Daugavpils University                               | 8      |
| Latvian Academy of Sport Education                  | 6      |
| Turiba University                                   | 5      |
| Latvian Academy of Culture                          | 5      |
| University of Liepaja                               | 4      |
| Art Academy of Latvia                               | 3      |
| RISEBA  | 2      |
| BA School of Business and Finance                   | 1      |
| Rezekne Academy of Technologies                     | 1      |
| Riga Technical University                           | 1      |
| Transport and Telecommunication Institute           | 1      |
| Total   | 109    |

For more information see the National Library of Latvia website



L N B

NATIONAL LIBRARY OFLATVIA